



MONTHLY MEMBERSHIP PROGRESS REPORT

District 38 L

Results as of: 05/31/2018

GMT: WILLIAM PHILLIPI

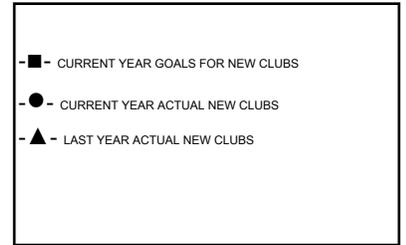
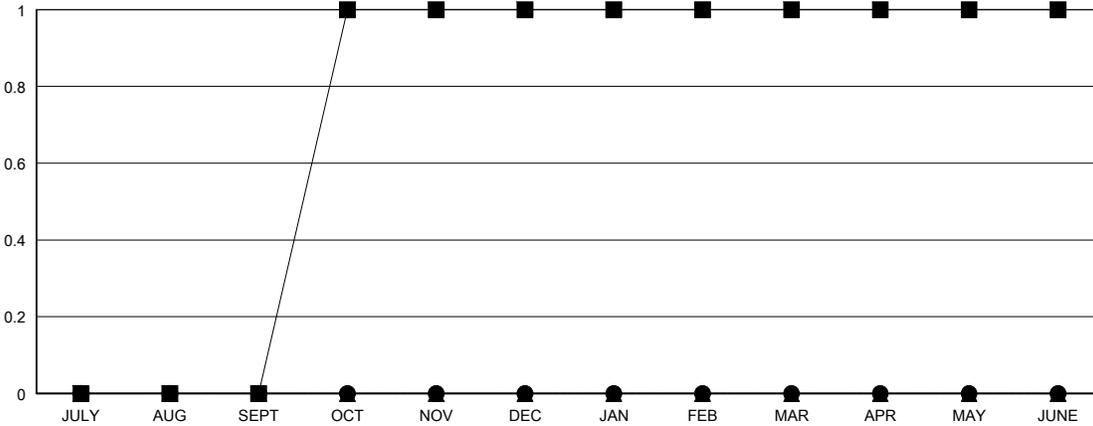
LOCATION NEBRASKA

GMT CA

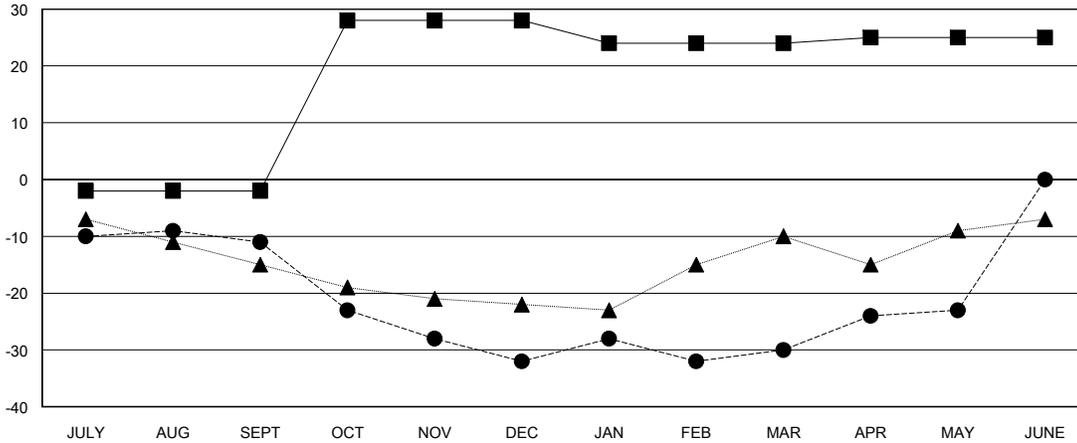
Clubs			
RESULTS FOR 2017-2018			
QUARTER	NEW CLUB GOAL	NEW CLUBS	DROPPED CLUBS
JULY/AUG/SEPT	0	0	0
OCT/NOV/DEC	1	0	0
JAN/FEB/MAR	0	0	1
APR/MAY/JUNE	0	0	0

Members			
RESULTS FOR 2017-2018			
QUARTER	MEMBER GROWTH NET GOAL	MEMBER GROWTH ACTUAL	DROPPED MEMBERS ACTUAL (including transfers)
JULY/AUG/SEPT	-2	8	19
OCT/NOV/DEC	30	6	27
JAN/FEB/MAR	-4	16	14
APR/MAY/JUNE	1	17	9

GOALS AND ACTUAL NEW CLUBS CUMULATIVE



GOALS AND ACTUAL MEMBERS CUMULATIVE



DROPPED CLUBS: 1	21 CLUBS OF 39 ADDED 1 OR MORE NEW MEMBERS	<u>GENDER DISTRIBUTION</u>	
		MALE	666 (74.41%)
		FEMALE	229 (25.59%)
DROPPED MEMBERS		Women Percentage Fiscal Year Goal: 35%	
DECEASED	7	TOTAL FAMILY UNIT MEMBERS	214
CLUB CANCELLED	0	CLICK HERE FOR CUMULATIVE MEMBERSHIP DATA	
OTHER	62	FAMILY MEMBERS PAYING HALF DUES	110
TOTAL	69		